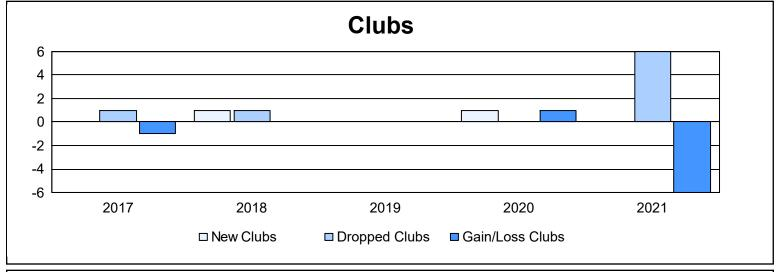
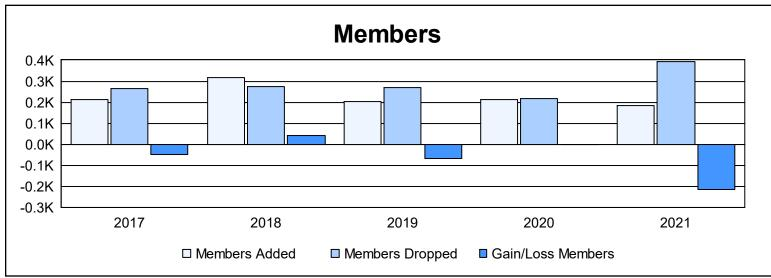
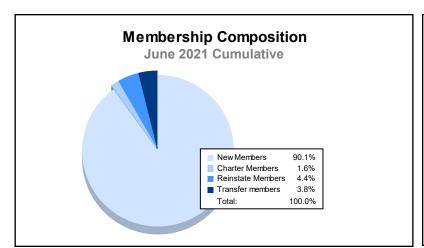
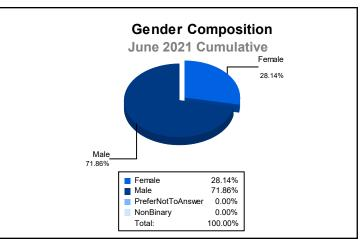
District 5M 8 As of June 2021 Cumulative

Year	New Clubs	Dropped Clubs	Gain/ Loss Clubs	New Members	Charter Members	Reinstate Members	Transfer Members	Total Member Added	Total Members Dropped	Gain/ Loss Members
2016-2017	0	1	-1	194	3	11	6	214	265	-51
2017-2018	1	1	0	265	25	10	17	317	276	41
2018-2019	0	0	0	185	0	6	10	201	267	-66
2019-2020	1	0	1	184	21	3	6	214	217	-3
2020-2021	0	6	-6	164	3	8	7	182	395	-213
Average	0	2	-1	198	10	8	9	226	284	-58









MBR0065 Page 2 of 2 9/7/2021 2:59:21AM